Portrait

Compositional Production

Shoot 30 well composed Portraits

Objectives of Portrait Shoot




- Eyes are in focus
- Shoot in GOOD LIGHT Open Shade or Overcast Day
- Vary your shots between *Portrait* and *Landscape* Orientation
- Shallow Depth of Field
- Avoid Mergers

Eyes in Focus



- Good Got Close
- Bad Out of Focus
- Make sure the subject's eyes are in focus






"GOOD" Light



- When sunny outside, shoot in *Open Shade*
- **Overcast** days are the best light conditions for most photography
- Shoot **10 minutes before sunrise** or

10 minutes after sunrise

What is Open Shade?



Master Painting by Eric Lindroth


What does open shade or a cloudy day do?


- It diffuses light
- There are no harsh shadows cast on the face





"Good" Light vs. "Bad" Light























Portrait and Landscape Orientation

Portrait Orientation



Landscape Orientation




If you shoot Landscape Make Sure your Negative Space is Useful





Negative space not useful here

















Can I shoot more than one person in photo? Yes



Avoid Mergers

- This photo has avoided mergers well
- Watch your background to make sure there are no trees growing out the head





Shallow Depth of Field

- Shoot with a large aperture
- Background softens
- Face becomes the Focal Point (especially the eyes)





Simple backgrounds-Avoid mergers

Eyes on focus

Diffused light (clouds or open shade)

Shallow Depth of Field

Most shots should be in portrait orientation (vertical)



